

October 16, 2020	<u>v</u>	www.encorenergy.con	<u>n</u> F	Phone:	402-905-4000 or 855-4NATGAS
Propane – Mont Belvieu\$0.549Crude Oil – WTI Cush\$40.96No.2 Heating Oil – NYH\$45.01No.6 Resid. – G. Coast\$39.61Cent App Coal (prev. day)\$47.95	Change   5/MMBtu +\$0.148   9/gal +\$0.012   60/bl -\$0.230   10/bl -\$0.150   10/bl +\$1.270	Natural Gas <u>Equivalent</u> \$2.78 \$6.00 \$7.06 \$7.73 \$6.30 \$1.92 us week	Last Week 7	<u>r:</u>	Market Update is a weekly publication of Encore Energy Services, Inc. and is designed to provide industrial and commercial customers with the latest "Market News" in the natural gas in- dustry. The information contained herein is intended as general busi- ness information. This publication contains forward-looking material and is not intended for a specific business situation. If you would like copies of previous reports, please visit our web- site or contact your Sales Manager.

## **Futures Pricing**

At the close of business Thursday, October 15, 2020 the future strip prices were as follows:

	This Week	Last Week		Last Month		Last Year	
	10/15/2020	10/08/2020	Change	09/15/2020	Change	10/15/2019	Change
NYMEX near month	\$2.775	\$2.627	+\$0.148	\$2.362	+\$0.413	\$2.339	+\$0.436
NYMEX 12-month strip	\$3.052	\$2.939	+\$0.113	\$2.963	+\$0.089	\$2.435	+\$0.617
NYMEX Winter strip	\$3.204	\$3.096	+\$0.108	\$3.112	+\$0.092	\$2.600	+\$0.604
NYMEX Summer strip	\$2.943	\$2.827	+\$0.116	\$2.857	+\$0.086	\$2.318	+\$0.625

Near month range for the week = \$2.610 - \$2.955

Current near month is Nov '20

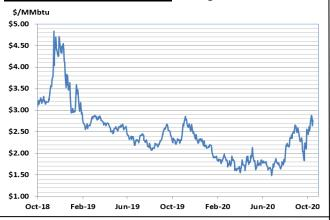
12-month strip is Nov '20 - Oct '21

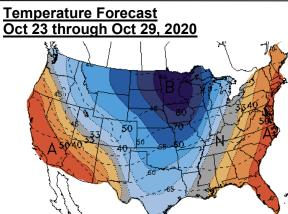
Summer strip is Apr '21 – Oct '21

Winter strip is Nov '20 - Mar '21

# Near-Month Natural Gas

### Futures Prices (NYMEX) through Oct 15





For more information on anything addressed in this report, please contact your Sales Manager. Sources: NOAA, EIA, NYMEX and Baker Hughes

.....

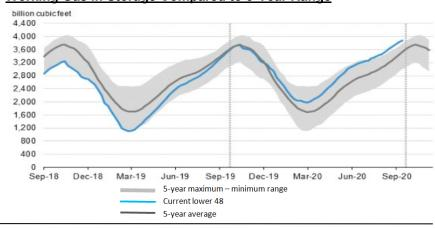


For the week ending October 9, 2020, natural gas storage reported by the Energy Information Administration (EIA) was (in Bcf):

<u>This Week</u>	Last Week	Last Year	<u>5 Yr. Ave.</u>	
3,877	3,831	3,489	3,524	
Change this week:	+46 Bcf	Change for the	same week las	st year: +102 Bcf

Inventory vs. 1 Year ago: +11.1% Inventory vs. 5-Yr. Ave: +10.0%

#### Working Gas in Storage Compared to 5-Year Range



## Daily Nat Gas Use For U.S. Power Production (last 60 days)

