

October 9, 2020		<u>ww</u>	w.encorenergy.com	1	Phone	: 402-905-4000 or 855-4NATGAS
Physical Spot Prices Natural Gas – H. Hub Propane – Mont Belvieu Crude Oil – WTI Cush No.2 Heating Oil – NYH No.6 Resid. – G. Coast Cent App Coal (prev. day)	<b>Price</b> \$2.627/MMBtu \$0.537/gal \$41.190/bl \$45.160/bl \$38.340/bl \$47.950/ton	<b>Change</b> +\$0.100 +\$0.038 +\$2.470 +\$2.820 +\$2.950 +\$0.200 from previous	Natural Gas <u>Equivalent</u> \$2.63 \$5.87 \$7.10 \$7.75 \$6.10 \$1.92 \$ week	U.S. Gas R Rig Coun Week ending This Week Last Week Last Year	t for:	Market Update is a weekly publication of Encore Energy Services, Inc. and is designed to provide industrial and commercial customers with the latest "Market News" in the natural gas in- dustry. The information contained herein is intended as general busi- ness information. This publication contains forward-looking material and is not intended for a specific business situation. If you would like copies of previous reports, please visit our web- site or contact your Sales Manager.

## Futures Pricing

At the close of business Thursday, October 8, 2020 the future strip prices were as follows:

	This Week	Last Week		Last Month		Last Year	
	10/08/2020	10/01/2020	Change	09/08/2020	Change	10/08/2019	Change
NYMEX near month	\$2.627	\$2.527	+\$0.100	\$2.400	+\$0.227	\$2.288	+\$0.339
NYMEX 12-month strip	\$2.939	\$2.867	+\$0.072	\$3.000	-\$0.061	\$2.437	+\$0.502
NYMEX Winter strip	\$3.096	\$3.001	+\$0.095	\$3.196	-\$0.100	\$2.601	+\$0.495
NYMEX Summer strip	\$2.827	\$2.771	+\$0.056	\$2.860	-\$0.033	\$2.319	+\$0.508

Near month range for the week = \$2.373 - \$2.868

Current near month is Nov '20

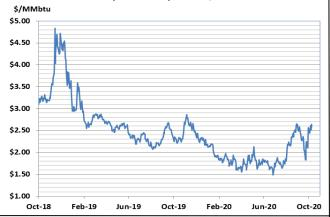
12-month strip is Nov '20 - Oct '21

Summer strip is Apr '21 – Oct '21

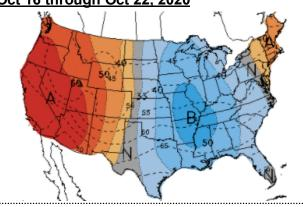
Winter strip is Nov '20 - Mar '21

# Near-Month Natural Gas

## Futures Prices (NYMEX) through Oct 08



#### Temperature Forecast Oct 16 through Oct 22, 2020



For more information on anything addressed in this report, please contact your Sales Manager. Sources: NOAA, EIA, NYMEX and Baker Hughes

.....

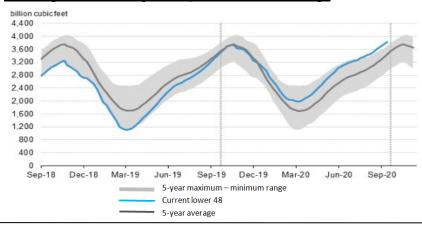
### Storage Report

For the week ending October 2, 2020, natural gas storage reported by the Energy Information Administration (EIA) was (in Bcf):

<u>This Week</u>	Last Week	<u>Last Year</u>	<u>5 Yr. Ave.</u>	
3,831	3,756	3,387	3,437	
Change this week:	+75 Bcf	Change for the	same week last	year: +102 Bcf

Inventory vs. 1 Year ago: +13.1% Inventory vs. 5-Yr. Ave: +11.5%

### Working Gas in Storage Compared to 5-Year Range



# Daily Nat Gas Use For U.S. Power Production (last 60 days)

