

Weekly Natural Gas Market Update

September 09, 2022

www.encorenergy.com

Phone: 402-905-4000 or 855-4NATGAS

Physical Spot Prices - September 08, 2022

			Natural Gas	
	<u>Price</u>	<u>Change</u>	<u>Equivalent</u>	
Natural Gas – H. Hub	\$7.915/MMBtu	-\$1.347	\$7.92	
Propane – Mont Belvieu	\$1.0451/gal	-\$0.048	\$11.42	
Crude Oil – WTI Cush	\$81.94/bl	-\$7.610	\$14.13	
No.2 Heating Oil – NYH	\$132.45/bl	-\$3.410	\$22.74	
No.6 Resid. – G. Coast	\$63.85/bl	-\$11.57	\$10.16	
Cent App Coal (prev. day)	\$205.00/ton	+\$7.500	\$8.20	
	Change is from previous week			

U.S. Rotary Rig Count for:

 Week ending 09-02-22

 Gas
 Oil

 Current
 162
 596

 Last
 Week
 158
 605

 Last
 Year
 102
 394

Market Update is a weekly publication of Encore Energy Services, Inc. and is designed to provide industrial and commercial customers with the latest "Market News" in the natural gas industry. The information contained herein is intended as general business information. This publication contains forward-looking material and is not intended for a specific business situation. If you would like copies of previous reports, please visit our website or contact your Sales Manager.

Futures Pricing

At the close of business Thursday, September 08, 2022 the future strip prices were as follows:

	This Week	Last Week		Last Month		Last Year	
	09/08/22	09/01/22	Change	08/08/22	Change	09/08/21	Change
NYMEX near month	\$7.915	\$9.262	-\$1.347	\$7.578	+\$0.337	\$3.717	+\$4.198
NYMEX 12-month strip	\$6.581	\$7.495	-\$0.914	\$6.086	+\$0.495	\$3.385	+\$3.196
NYMEX Winter strip	\$7.810	\$9.058	-\$1.248	\$7.376	+\$0.434	\$3.819	+\$3.991
NYMEX Summer strip	\$5.346	\$5.906	-\$0.560	\$4.772	+\$0.574	\$2.973	+\$2.373

Near month range for the week = \$7.751 - \$9.240

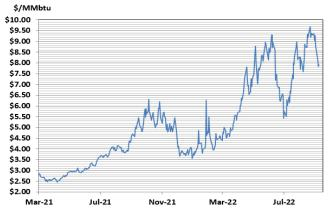
Current near month is October '22

12-month strip is October '22 - September '23

Summer strip is Apr '23 - Oct '23

Winter strip is Nov '22 - Mar '23

Near-Month Natural Gas Futures Prices (NYMEX) through September 08



Storage Report

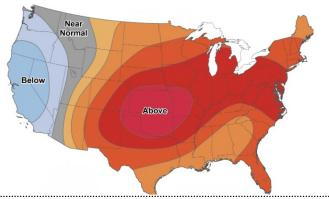
For the week ending September 02, 2022, natural gas storage reported by the Energy Information Administration (EIA) was (in Bcf):

This Week	Last Week	<u>Last Year</u>	<u>5 Yr. Ave.</u>
2,694	2,640	2,916	3,043

Change this week: +54 Bcf Change for the same week last year: +48 Bcf

Inventory vs. 1 Year ago: -7.6% Inventory vs. 5-Yr. Ave: -11.5%

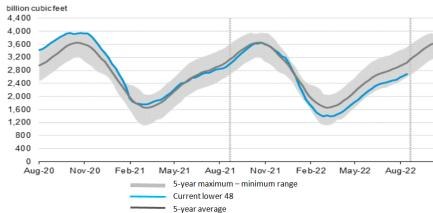
Temperature Forecast Sep 16 through Sep 22, 2022



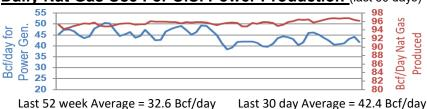
For more information on anything addressed in this report, please contact your Sales Manager.

Sources: NOAA, EIA, CME Group and Baker Hughes

Working Gas in Storage Compared to 5-Year Range



Daily Nat Gas Use For U.S. Power Production (last 60 days)



% of U.S. Demand = 39%

% of U.S. Demand = 55%