

August 2, 2019			www.encorenergy.c	<u>:om</u>	Phone: 402-905-4000 or 855-4NATGAS		
Physical Spot Price Natural Gas – H. Hub Propane – Mont Belvieu Crude Oil – WTI Cush No.2 Heating Oil – NYH No.6 Resid. – G. Coast Cent App Coal (prev. day)	Price \$2.202/MMBtu \$0.478/gal \$53.950/bl \$71.230/bl \$53.190/bl \$53.750/ton	Change -\$0.042 -\$0.023 -\$1.870 -\$3.815 -\$4.510 \$0.000 from previou	Natural Gas <u>Equivalent</u> \$2.20 \$5.22 \$9.30 \$12.23 \$8.46 \$2.15 us week	<u>U.S. Gas R</u> <u>Rig Coun</u> Week ending This Week Last Week Last Year	<u>t for:</u>	Market Update is a weekly publication of Encore Energy Services, Inc. and is designed to provide industrial and commercial customers with the latest "Market News" in the natural gas in- dustry. The information contained herein is intended as general busi- ness information. This publication contains forward-looking material and is not intended for a specific business situation. If you would like copies of previous reports, please visit our web- site or contact your Sales Manager.	

Futures Pricing

At the close of business Thursday, August 1, 2019 the future strip prices were as follows:

	This Week 08/01/2019	Last Week 07/25/2019	Change	Last Month 07/01/2019	Change	Last Year 08/01/2018	Change
NYMEX near month	\$2.202	\$2.244	-\$0.042	\$2.267	-\$0.065	\$2.758	-\$0.556
	+ -			• -			
NYMEX 12-month strip	\$2.404	\$2.430	-\$0.026	\$2.449	-\$0.045	\$2.638	-\$0.234
NYMEX Winter strip	\$2.500	\$2.535	-\$0.035	\$2.565	-\$0.065	\$2.802	-\$0.302
NYMEX Summer strip	\$2.400	\$2.415	-\$0.015	\$2.423	-\$0.023	\$2.487	-\$0.087
No an month remark for the work $= 0.007$, 0.000							

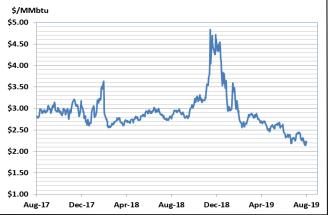
Near month range for the week = \$2.107 - \$2.333

Current near month is Sep '19

12-month strip is Sep '19 - Aug '20

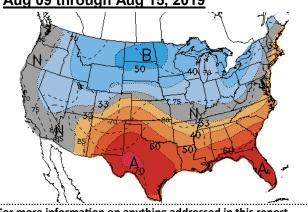
Near-Month Natural Gas

Futures Prices (NYMEX) through Aug 01



Temperature Forecast Aug 09 through Aug 15, 2019

.....



For more information on anything addressed in this report, please contact your Sales Manager. Sources: NOAA, EIA, NYMEX and Baker Hughes Summer strip is Apr '20 – Oct '20

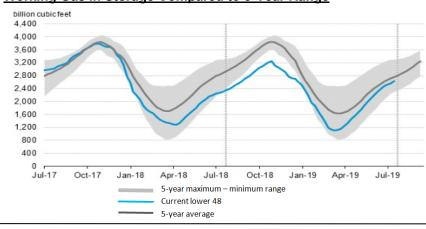
Winter strip is Nov '19 – Mar '20

<u>Storage Report</u>

For the week ending July 26, 2019, natural gas storage reported by the Energy Information Administration (EIA) was (in Bcf):

<u>This Week</u>	Last Week	Last Year	<u>5 Yr. Ave.</u>		
2,634	2,569	2,300	2,757		
Change this week:	+65 Bcf	Change for the same week last year: +31 Bcf			
Inventory vs. 1 Yea	ar ago: +14.5%	Inventory vs. 5-Yr. Ave: -4.5%			

Working Gas in Storage Compared to 5-Year Range



Daily Nat Gas Use For U.S. Power Production (last 60 days)

