

January 27, 2023 <u>www</u>			ww.encorenergy.com Phon		Phone:	e: 402-905-4000 or 855-4NATGAS	
Physical Spot Prices – January 26, 2023			Natural Gas Equivalent	<u>U.S. Rotary</u> <u>Rig Count for</u> : Week ending 01-20-23		for:	Market Update is a weekly publication of Encore Energy Services, Inc. and is designed to provide industrial and commercial customers with the latest
Natural Gas – H. Hub	<u>Price</u> \$2.944/MMBtu	<u>Change</u> -\$0.331	\$2.944	VVeek e	<u>Gas</u>	<u>Oil</u>	"Market News" in the natural gas in- dustry. The information contained
Propane – Mont Belvieu Crude Oil – WTI Cush	\$0.8442/gal \$79.800/bl	+\$0.006 +\$0.320	\$9.23 \$13.76	Current	<u>0as</u> 156	<u>613</u>	herein is intended as general busi- ness information. This publication
No.2 Heating Oil – NYH No.6 Resid, – G. Coast	\$113.77/bl \$57.790/bl	+\$4.130 -\$0.970	\$19.53 \$9.19	Last Week	150	623	contains forward-looking material and is not intended for a specific business
Cent App Coal (prev. day)	\$125.00/ton Change is	-\$12.50 from previous	\$5.00 s week	Last Year	113	491	situation. If you would like copies of previous reports, please visit our web- site or contact your Sales Manager.

### **Futures Pricing**

At the close of business Thursday, January 26, 2023 the future strip prices were as follows:

	This Week	Last Week		Last Month		Last Year	
	01/26/23	01/19/23	Change	12/27/22	Change	01/26/22	Change
NYMEX near month	\$2.944	\$3.275	-\$0.331	\$5.118	-\$2.174	\$4.371	-\$1.427
NYMEX 12-month strip	\$3.361	\$3.591	-\$0.230	\$4.576	-\$1.215	\$3.553	-\$0.192
NYMEX Winter strip	\$4.098	\$4.308	-\$0.210	\$4.947	-\$0.849	\$3.618	+\$0.480
NYMEX Summer strip	\$3.169	\$3.381	-\$0.212	\$4.319	-\$1.150	\$3.322	-\$0.153

Near month range for the week = \$2.761 - \$3.595

Current near month is February '23

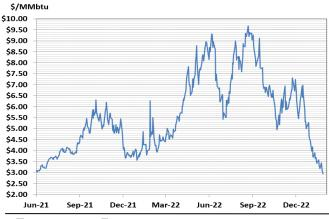
12-month strip is February '23 - January '24

Summer strip is Apr '23 - Oct '23

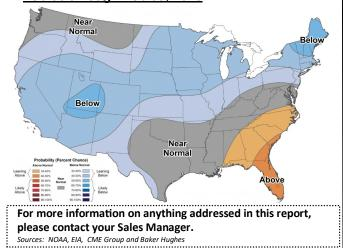
Winter strip is Nov '23 - Mar '24

## **Near-Month Natural Gas**

## Futures Prices (NYMEX) through January 26



Temperature Forecast Feb 03 through Feb 09, 2023





For the week ending January 20, 2023, natural gas storage reported by the Energy Information Administration (EIA) was (in Bcf):

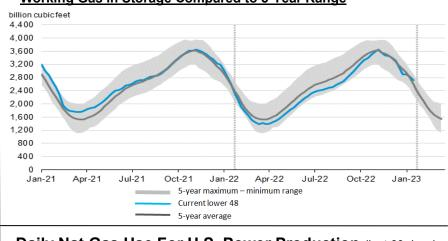
This Week	Last Week	Last Year	<u>5 Yr. Ave.</u>
2,729	2,820	2,622	2,601

Change this week: -91 Bcf

Change for the same week last year: -217 Bcf

Inventory vs. 1 Year ago: +4.1% Inventory vs. 5-Yr. Ave: +4.9%

#### Working Gas in Storage Compared to 5-Year Range



# Daily Nat Gas Use For U.S. Power Production (last 60 days)

