

# Weekly Natural Gas Market Update

June 9, 2017 Phone: 402-905-4000 or 855-4NATGAS www.encorenergy.com

## Physical Spot Prices – June 8, 2017

			Natural Gas		
	<u>Price</u>	Change	<b>Equivalent</b>		
Natural Gas – H. Hub	\$3.028/MMBtu	+\$0.020	\$3.03		
Propane – Mont Belvieu	\$0.580/gal	-\$0.045	\$6.34		
Crude Oil – WTI Cush	\$45.640/bl	-\$2.720	\$7.87		
No.2 Heating Oil – NYH	\$53.960/bl	-\$3.650	\$9.26		
No.6 Resid. – G. Coast	\$41.660/bl	-\$1.640	\$6.63		
Cent App Coal (prev day)	\$54.350/ton	-\$0.350	\$2.17		
	Change is from previous week				

# **U.S. Gas Rotary Rig Count for:**

Week ending 06-02-17

This Week Last Week 185 Last Year 82

Market Update is a weekly publication of Encore Energy Services, Inc. and is designed to provide industrial and commercial customers with the latest "Market News" in the natural gas industry. The information contained in this publication is intended as general business advice. This publication contains forward-looking material and is not intended for a specific business situation. If you would like copies of any previous reports, please contact your Sales Manager.

### **Futures Pricing**

At the close of business Thursday, June 8, 2017 the future strip prices were as follows:

	This Week	Last Week		Last Month		Last Year	
	6/08/2017	06/01/2017	Change	05/08/2017	Change	6/08/2016	Change
NYMEX near month	\$3.028	\$3.008	+\$0.020	\$3.172	-\$0.144	\$2.468	+\$0.560
NYMEX 12-month strip	\$3.108	\$3.088	+\$0.020	\$3.261	-\$0.153	\$2.897	+\$0.211
NYMEX Winter strip	\$3.286	\$3.267	+\$0.019	\$3.468	-\$0.182	\$3.129	+\$0.157
NYMEX Summer strip	\$2.905	\$2.878	+\$0.027	\$2.900	+\$0.005	\$2.984	-\$0.079

Near month range for the week = \$2.935 - \$3.095

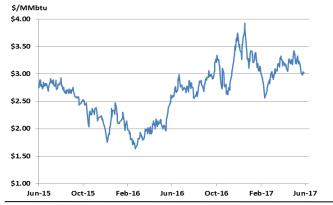
Current near month is Jul '17

12-month strip is Jul '17 - Jun '18

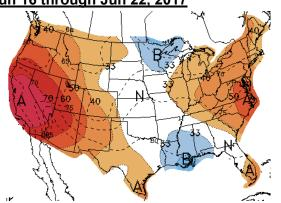
Summer strip is Apr '18 - Oct '19

Winter strip is Nov '17 - Mar '18

# **Near-Month Natural Gas** Futures Prices (NYMEX) through Jun 08



# Temperature Forecast



For more information on anything addressed in this report, please contact your Sales Manager.

Sources: NOAA, EIA, NYMEX and Baker Hughes

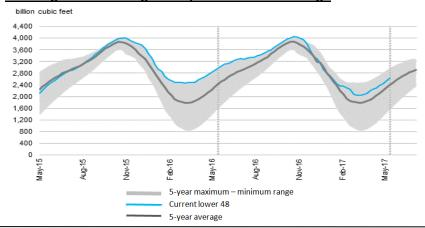
#### Storage Report

For the week ending June 2, 2017, natural gas storage reported by the Energy Information Administration (EIA) was (in Bcf):

This Week	Last Week	Last Year	<u>5 Yr. Ave.</u>
2,631	2,525	2,963	2,394

Inventory vs. One Year ago: -11.2% Inventory vs. 5-Yr. Ave: +9.9%

#### Working Gas in Storage Compared to 5-Year Range



#### Daily Nat Gas Use For U.S. Power Production (last 60 days)

